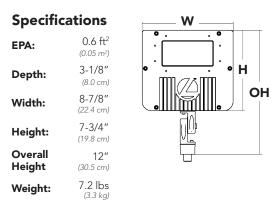




D

	lighting facts
--	-------------------

d"series



Notes

Туре

Hit the Tab key or mouse over the page to see all interactive elements.

Introduction

The D-Series Size 1 Flood features precision optics to beautifully illuminate a variety of applications while its sleek, compact styling blends seamlessly with the environment.

The D-Series Flood reflector systems and cuttingedge chip-on-board LED technology produce low field-to-beam ratios for minimal spill light and incredible photometric performance. It's the ideal long-life replacement for 50 - 150W metal halide floods, with typical energy savings of 72% and expected service life of over 100,000 hours.

Ordering Information

EXAMPLE: DSXF1 LED 2 A530/40K MSP MVOLT THK DDBXD

DSXF1 LED								
Series	Light Engines	Performance Package	Distribution	Voltage Mounting		Options	Finish (required)	
DSXF1 LED	 One COB engine Two COB engines 	530 mA options: A530/30K 3000K A530/40K 4000K A530/50K 5000K	NSPNarrow spotMSPMedium spotMFLMedium floodFLFloodWFLWide floodWFRWide flood, rectangularHMFHorizontal flood	MVOLT ¹ 120 ¹ 208 ¹ 240 ¹ 277 ¹	Shipped included THK Knuckle with 1/2"NPS threaded pipe IS Integral slipfitter (fits 2-3/8"0.D. tenon) Shipped separately ² DSXF1/2TS Tenon slipfitter (2-3/8"0.D. THK required)	Shipped installedPEPhotocontrol, button style 3SFSingle fuse (120, 277V) 4Shipped separately 2UBVUpper/bottom visor (universal)FVFull visorVGVandal guard	DDBXD Dark bronze DBLXD Black DNAXD Natural aluminum DWHXD White	

Stock configurations are offered for shorter lead times:

Standard Part Number	Stock Part Number
DSXF1 LED 1 A530/40K WFL MVOLT THK DDBXD	DSXF1 LED 1 40K
DSXF1 LED 1 A530/50K WFL MVOLT THK DDBXD	DSXF1 LED 1 50K
DSXF1 LED 2 A530/40K WFL MVOLT THK DDBXD	DSXF1 LED 2 40K
DSXF1 LED 2 A530/50K WFL MVOLT THK DDBXD	DSXF1 LED 2 50K

Accessories

Ordered and shipped separately.								
DSXF1/2TS DDBXD U	Slipfitter for 1-1/4" to 2-3/8" OD tenons; mate with 1/2" threaded knuckle (specify finish)							
FRWB DDBXD U	Radius wall bracket, 2-3/8" OD tenon (specify finish)							
FSPB DDBXD U	Steel square pole bracket, 2-3/8"OD tenon (specify finish)							
DSXF1UBV DDBXD U	Upper/bottom visor accessory (specify finish)							
DSXF1FV DDBXD U	Full visor accessory (specify finish)							
DSXF1VG U	Vandal guard accessory							

For more mounting options, visit our Floodlighting Accessories pages.

NOTES

- MVOLT driver operates on any line voltage from 120-277V (50/60 Hz). Specify 120, 208, 240 or 277 options only when ordering with fusing (SF option) or photocontrol (PE).
- 2 Also available as separate accessories; see Accessories information at left.
- 3 Photocontrol (PE) requires 120, 208, 240 or 277 voltage option.
- 4 Single fuse (SF) requires 120 or 277 voltage option.



Lumen Output

Lumen values are from photometric tests performed in accordance with IESNA LM-79-08. Data is considered to be representative of the configurations shown, within the tolerances allowed by Lighting Facts. Actual performance may differ as a result of end-user environment and application. Actual wattage may differ by +/- 8% when operating between 120-480V +/- 10%. Contact factory for performance data on any configurations not shown here.

Light Engines	Drive Current	Performance Package	System Watts	Dist. Type	Field Angle			am gle	40K (4000K, 70 CRI)			50K (5000K, 67 CRI)		
	(mA)				°H	°۷	°H	°۷	Max Cd	Lumens	LPW	Max Cd	Lumens	LPW
			21W	NSP	48	49	19	19	7300	1388	66	7277	1383	66
	530			MSP	50	48	24	23	6740	1555	74	6719	1550	74
				MFL	60	60	47	46	2806	1662	79	2797	1657	79
1		A530/K		FL	85	84	63	62	1855	1807	86	1849	1802	86
				WFL	106	106	71	72	1391	1900	90	1387	1894	90
				WFR	107	88	85	64	1386	1943	93	1381	1937	92
				HMF	100	62	80	13	1259	613	29	1255	611	29
			41W	NSP	48	49	19	19	13,803	2624	64	13,760	2616	64
	530			MSP	50	48	24	23	12,744	2941	72	12,704	2932	72
		i30 A530/K		MFL	60	60	47	46	5305	3143	77	5288	3133	76
2				FL	85	84	63	62	3507	3418	83	3496	3407	83
				WFL	106	106	71	72	2630	3593	88	2622	3582	87
				WFR	107	88	85	64	2620	3674	90	2612	3663	89
				HMF	100	62	80	13	2381	1159	28	2374	1156	28

Lumen Ambient Temperature (LAT) Multipliers

Use these factors to determine relative lumen output for average ambient temperatures from 0-40 $^\circ$ C (32-104 $^\circ$ F).

Amt	Lumen Multiplier			
0°C	32°F	1.05		
10°C	50°F	1.03		
20°C	68°F	1.01		
25°C	77°F	1.00		
30°C	86°F	0.99		
40°C	104°F	0.97		

Projected LED Lumen Maintenance

Data references the extrapolated performance projections for the **DSXF1 LED 2 A530** platform in a **40°C ambient**, based on 8400 hours of LED testing (tested per IESNA LM-80-08 and projected per IESNA TM-21-11).

To calculate LLF, use the lumen maintenance factor that corresponds to the desired number of operating hours below. For other lumen maintenance values, contact factory.

Operating Hours	0	25,000	50,000	100,000
Lumen Maintenance Factor	1.0	0.94	0.90	0.84

Electrical Load

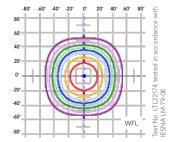
			Current (A)						
Light Engines	Drive Current (mA)	System Watts	120	208	240	277	347	480	
1	530	21W	0.19	0.11	0.10	0.08	-	-	
2	530	41W	0.38	0.22	0.19	0.16	-	-	

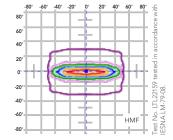
Photometric Diagrams

To see complete photometric reports or download .ies files for this product, visit Lithonia Lighting's D-Series Flood Size 1 homepage.

Isocandela plots for the DSXF1 LED 2 A530/40K

LEGEND -20 20 40° 60 80 -60° (% Max cd) 80 10% 60' 20% 40° 30% 20° 40% 0° • 50% LTL22173 -20 79-08. 60% -40 ESNA LM-75% -60' -No No MSP a st 90% -80





Mounting, Options and Accessories





One Lithonia Way • Conyers, Georgia 30012 • Phone: 800.279.8041 • Fax: 770.918.1209 • www.lithonia.com © 2012-2014 Acuity Brands Lighting, Inc. All rights reserved.

FEATURES & SPECIFICATIONS

INTENDED USE

The sleek design of the D-Series Size 1 Flood reflects the embedded high performance LED technology. It is ideal for landscape, signage and accent lighting in many commercial and residential applications.

CONSTRUCTION

Die-cast aluminum housing has integral heat sink fins to optimize thermal management through conductive and convective cooling. The LED driver is mounted in direct contact with the casting to promote low operating temperature and long life. Housing is completely sealed against moisture and environmental contaminants (IP65). Low EPA (0.6 ft²) for optimized wind loading.

FINISH

Exterior parts are protected by a zinc-infused Super Durable TGIC thermoset powder coat finish that provides superior resistance to corrosion and weathering. A tightly controlled multi-stage process ensures a minimum 3 mils thickness for a finish that can withstand extreme climate changes without cracking or peeling.

OPTICS

A variety of precision-molded vacuum-metallized specular reflectors are engineered for superior field-to-beam ratios, uniformity and spacing. Light engines are available in 3000K (80 CRI min.), 4000K (70 CRI min.) or 5000K (67 CRI min.) configurations. Optional visors offer additional versatility.

ELECTRICAL

Light engine(s) consist of chip-on-board (COB) LEDs directly coupled to the housing to maximize heat dissipation and promote long life (100,000 hrs at 40°C, L84). Single-engine unit uses a Class 2 electronic driver; dual-engine unit uses a Class 1 electronic driver. Both drivers have a power factor >90%, THD <20%, and an expected life of 100,000 hours. Surge protection meets a minimum Category C Low operation (per ANSI/IEEE C62.41.2).

INSTALLATION

Integral adjustable knuckle with 1/2-14 NPS threaded pipe, or tenon slipfitter, facilitates quick and easy installation to a variety of mounting accessories. This secure connection enables the D-Series Size 1 to withstand up to a 1.5 G vibration load rating per ANSI C136.31.

LISTINGS

CSA certified to U.S. and Canadian standards. Luminaire is IP65 rated. Rated for -40°C minimum ambient.

DesignLights Consortium® (DLC) qualified product. Not all versions of this product may be DLC qualified. Please check the DLC Qualified Products List at www.designlights.org to confirm which versions are qualified.

WARRANTY

Five year limited warranty. Full warranty terms located at www.acuitybrands.com/ CustomerResources/Terms_and_conditions.aspx.

Note: Specifications subject to change without notice.

